


Historic Pistrict Commission ont 18. Dec 16-Jen 18.

APPLICATION FOR REVIEW OF PROPOSED WORK

ATTIMOM TO COMPLETED BUILDING APPLICATION
1. Local District Name AKLAWN
2, Property Address (Street & #) 108 WILBUR AVE
3. Plat # 18 Lot # 1025
4. Owner/Applicant Name: PHILIP FONG
Address: 108 WILBUR AVE
CRANSTON RI 02920
Phone: Day 40/9422918 Night 40/808 9385
5. A. Designer's Name (if any):
Address:
Phone: Day Night_
B. Contractor's Name (if any): LOWE 3 Store # 1197
Address: 5/0 Quaker LANE
WARNick RI 02886
Phone: Day 4018226300 Night_
6. Work Category:
New Structure(s)Partial Demolition of Structure(s)
Addition to StructureTotal Demolition of Structure(s)
Remodeling of StructureSign(s)/Landscaping Features
7. Description of Proposed Work: Removal to Tule
old/Broken Anderson windows with new
old/Broken Andenson windows with new replacement of fella windows same size
Digital photos of the windows (insideand ontside view)
ith the overall Home pics have been sent to MR. Douglas
William / and

7. Continued and Same Locations
See Attachment of the descriptions of the
new wondows Both windows are located at
the backside of the House NOT Jacins Wilbur AVE
Check here if continued on additional sheet(s).
8. Included with the Application (check those submitted): PHOTOGRAPHS:
Overall view of property from street(s)
Overall views of building
Existing details to be altered by work
Other (Identify) DRAWINGS:
Site Plan (drawn to scale)Floor plan(s) (to scale)
Exterior Elevations Details OTHER:
Rendering(s)Catalog Cuts
SpecificationsOther (Identify)
Applicant's Name (printed) Applicant's Signature
11/21/
DATE: // (2/1) 2 0 2 2
Contact Person if other than Applicant:
Name (printed)
Phone: Day Night
FOR USE BY BUILDING OFFICIAL'S OFFICE ONLY
Date ReceivedSignature
FOR HISTORIC DISTRICT COMMISSION USE ONLY
Completed Application Received:
Date:Signature

Store 1197 LOWE'S OF WARWICK, RI 510 QUAKER LANE WARWICK, Rhode Island 02886-6679



Contract

Prepared for:

philip fong
108 wilbur ave cranston, Rhode Island 02920 (401) 942-2918 / ratcp@aol.com

Prepared by:

Gregory Simoneau (401)822-6300 gregory.simoneau@lowes.com



RHODE ISLAND SERVICES SOLUTIONS INSTALLED SALES CONTRACT

LOWE'S AUTHORIZED REPRESENTATIVE

SALES ID 2089451 DATE

CUSTOMER NAME

Gregory Simoneau

09/06/2022

philip fong

STORE NO.

STREET ADDRESS

STREET ADDRESS

1197

510 QUAKER LANE

108 wilbur ave

CITY

CITY

STATE

212

WARWICK

RHODE ISLAND

02886-6679

cranston

Rhode Island

02920

TELEPHONE

(401)822-6300

TELEPHONE

(401) 942-2918 / ratcp@aol.com

EMAIL

EMAIL

ratep@aol.com

gregory.simoneau@lowes.com LOWE'S CONTRACTOR LICENSE #

LOWE'S REPRESENTATIVE LICENSE #

CREDIT/DEBIT

CHECK

LCC CARD

GIFT CARD

#20575 (Commercial and Residential

Contractor Registration)

This is only a quote for the merchandise and services printed below. Lowe's does not offer services to paint, seal or stain fences. This becomes an agreement upon payment and issuance of a Lowe's receipt, upon pay-ment, the entire agreement, including the specifically completed pages of this document, the Terms and Conditions included with this document and any other addenda and attachments hereto, shall be referred to herein as this "Contract." PLEASE READ THIS ENTIRE DOCUMENT, INCLUDING THE "NOTICES," "TERMS AND CONDITIONS," AND "ADDENDUM" CONTAINED WITHIN THIS CONTRACT ON THE FOLLOWING PAGES BEFORE SIGNING.

INSTALLATION STREET ADDRESS

CITY

STATE

ZIP

108 wilbur ave

cranston

Rhode Island

02920

MERCHANDISE AND INSTALLATION SUMMARY: (I.E. ITEM NUMBERS, COLORS, DIMENSIONS, CONSIDERATIONS):

Windows

Product

Windows Project

Description: Install one Pella 250 series twin wide almond colored casement window. Install one Pella 250 series triple wide almond colored casement window with fixed picture window center and two casement end flankers. Install new white pvc brickmolding exterior. Install new interior casings. Remove and haul away old windows. Pull and post permit. Price includes: windows, materials, labor, removal/disposal of old windows, permit, delivery, and lifetime labor warranty.

Installation Process

- Remove & haul away existing windows
- Check existing windows for leaks and evidence of pest infestation
- Install new windows & accessories, including caulk, stops, and fasteners
- Follow Lead Safe Practices (if required)
- Follow Health and Safety Guidelines

Clean-up/Final Inspection

- Complete final clean-up and haul away all job-related debris
- Test product & perform complete inspection with customer
- Review warranty information

Project Preparation Process

- Dedicated project support staff keeps you up-to-date through every process
- Installer conducts Pre-Installation Inspection
- Provides appropriate protection to home during installation
- Obtain & post any necessary permits
- Perform Lead Assessment (if applicable)

Work is to commence upon reasonable availability of Contractor and/or any special order or customer made Good(s) which is anticipated to be 12/26/2022 . Estimated completion date is 12/28/2022 . COVID-19 has affected manufacturers and labor markets, with the production of fence, deck and generator material experiencing significant delays and installation start dates that are at least four (4) months away in most cases. Please also note that weather can delay start dates for these and other exterior categories, particularly in colder climates.

CONTRACT TOTAL \$6,920.00

Payment in full up front or we offer multiple financing options (100%) \$6,920.00



Lowe's Custom Order Quote

Quote # 746342755

Quote Name: Fong windows Date Printed: 8/23/2022

Customer: PHILIP FONG

Email: ratcp@aol.com

Address: 108 WILBUR AVE

CRANSTON, RI 02920

Phone:

(401) 942-2918

Store: (1197) LOWE'S OF WARWICK, RI

Associate: GREGORY SIMONEAU (2089451)

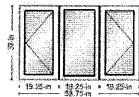
Address: 510 QUAKER LANE

WARWICK, Rl 02886-6679

Phone: (401) 822-6300

Total Items

2



Pella 250 Series | 3-Wide Casement | 58.75 X

39 | Almond

Room Location: None Assigned

Line #	Item Summary	Production Time Qua	antity
100-1	Pella 250 Series { 3-Wide Casement 58.75 X 39 Almond	79 days	1

---- Line 100-1 ----

1: Non-Standard SizeNon-Standard Size Left Casement. Frame Size: 19 1/4 X 39. Pella 250

Series Series. No Package

Northern Standard Vinvl Nail Fin

No Foam Insulated

3 1/4" 1 1/8"

2 1/8". Almond. Almond. Glass: Insulated Dual Low-E Advanced Low-E Insulating Glass

Argon Non High Altitude. Standard

Wash Hinge Hardware Fold-Away Crank

Almond

No Window Opening Control Device No Limited Opening Hardware. Full Screen InView™. Combination U-Factor 0.26

U-Factor 0.26

Combination SHGC 0.25

SHGC 0.25 VLT 0.46

CPD PEL-N-239-00005-00001

Satisfied Energy Star Zones Northern, North

Central, South Central, Southern

Performance Class LC

PG 35

Combination Positive DP Rating 35 Calculated Positive DP Rating 35 Combination Negative DP Rating 35

Calculated Negative DP Rating 35

Year Rated 08-11

Clear Opening Width 7.619 Clear Opening Height 33,876 Clear Opening Area 1,79237

Egress Does not meet typical United States

but may comply with local code requirements.

Remake:

No

In-Store Pick-up

EΑ

07/12/2022 False

True 79 Days, 943071

WTS Pelia 250 Window PSE, 103848.

Grille: No Grille

Vertical Mull 1: FactoryMull

1/2" Integral Mullion

2: Non-Standard SizeNon-Standard Size Fixed Direct Set. Frame Size: 19 1/4 X 39. Pella 250

Series Series, No Package

Northern Standard Vinyl

Nail Fin

No Foam Insulated

3 1/4" 1 1/8"

2 1/8". Almond, Almond, Glass: Insulated Dual Low-E Advanced Low-E Insulating Glass Argon Non High Altitude. Combination U-

Factor 0.26 U-Factor 0.26

Combination SHGC 0.25

SHGC 0.25 VLT 0.46

CPD PEL-N-239-00005-00001

Satisfied Energy Star Zones Northern, North

Central

Performance Class LC

PG 35

Combination Positive DP Rating 35 Calculated Positive DP Rating 35 Combination Negative DP Rating 35 Calculated Negative DP Rating 35 Year Rated 08-11. Remake:

In-Store Pick-up

FΑ

07/12/2022

False True

79 Days. 943071

WTS Pella 250 Window PSE. 103848.

Grille: No Grille

Vertical Mull 2: FactoryMull

1/2" Integral Mullion

3: Non-Standard SizeNon-Standard Size Right Casement. Frame Size: 19 1/4 X 39. Pella 250

Series Series. No Package

Northern Standard Vinyl Nail Fin

No Foam Insulated

3 1/4"

1 1/8"

2 1/8". Almond. Almond. Glass; Insulated Dual Low-E Advanced Low-E Insulating Glass Argon Non High Altitude. Standard

Wash Hinge Hardware

Fold-Away Crank

Almond

No Window Opening Control Device No Limited Opening Hardware. Full Screen

InView™. Combination U-Factor 0.26

U-Factor 0.26

Combination SHGC 0.25

SHGC 0.25

VLT 0.46

CPD PEL-N-239-00005-00001

Satisfied Energy Star Zones Northern, North

Central, South Central, Southern

Performance Class LC

PG 35

Combination Positive DP Rating 35 Calculated Positive DP Rating 35 Combination Negative DP Rating 35

Calculated Negative DP Rating 35

Year Rated 08-11

Clear Opening Width 7.619 Clear Opening Height 33.876 Clear Opening Area 1,79237

Egress Does not meet typical United States

but may comply with local code requirements.

Remake:

No

In-Store Pick-up

EΑ

07/12/2022

False

True

. 79 Days. 943071

WTS Pella 250 Window PSE. 103848.

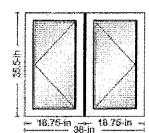
Grille: No Grille

Wrapping Information: Factory Applied

Pella Recommended Clearance

Perimeter Length = 196".

End Line 100 Description



Pella 250 Series | 2-Wide Casement | 38 X 35.5 | Almond

Room Location: None Assigned

Line# Item Summary

Production Time

Quantity

200-1

Peila 250 Series | 2-Wide Casement | 38 X 35.5 | Almond

79 days

1

Begin Line 200 Description

---- Line 200-1 ----

1: Non-Standard Size Left Casement. Frame Size: 18 3/4 X 35 1/2. Pella 250 Series Series.

No Package

Northern

Standard

Vinyl

Nail Fìn

No Foam Insulated

3 1/4"

1 1/8"

2 1/8". Almond. Almond. Glass: Insulated

Dual Low-E Advanced Low-E Insulating Glass

Argon Non High Altitude. Standard

Wash Hinge Hardware

Fold-Away Crank

Almond

No Window Opening Control Device

No Limited Opening Hardware. Full Screen

InView™. Combination U-Factor 0.26

U-Factor 0.26

Combination SHGC 0.25

SHGC 0.25

VLT 0.46

CPD PEL-N-239-00005-00001

Satisfied Energy Star Zones Northern, North

Central, South Central, Southern

Performance Class LC

PG 35

Combination Positive DP Rating 35

Calculated Positive DP Rating 35

Combination Negative DP Rating 35

Calculated Negative DP Rating 35

Year Rated 08-11

Clear Opening Width 7.119

Clear Opening Height 30.376

Clear Opening Area 1.501713

Egress Does not meet typical United States

egress

but may comply with local code requirements.

Remake:

No

In-Store Pick-up

EA

07/12/2022

False

True

. 79 Days. 943071

WTS Pella 250 Window PSE. 103848.

Grille: No Grille

Vertical Mull 1: FactoryMull

1/2" Integral Mullion

2: Non-Standard Size Right Casement. Frame

Size: 18 3/4 X 35 1/2. Pella 250 Series Series.

No Package

Northern

Standard

Vinyl

Nail Fin

No Foam Insulated

3 1/4"

1 1/8"

2 1/8". Almond. Almond. Glass: Insulated
Dual Low-E Advanced Low-E Insulating Glass

Argon Non High Altitude. Standard

Wash Hinge Hardware

Fold-Away Crank

Almond

No Window Opening Control Device No Limited Opening Hardware. Full Screen

InView™. Combination U-Factor 0.26

U-Factor 0.26

Combination SHGC 0.25

SHGC 0.25

VLT 0.46

CPD PEL-N-239-00005-00001

Satisfied Energy Star Zones Northern, North

Central, South Central, Southern

Performance Class LC

PG 35

Combination Positive DP Rating 35

Calculated Positive DP Rating 35

Combination Negative DP Rating 35

Calculated Negative DP Rating 35

Year Rated 08-11

Clear Opening Width 7.119

Clear Opening Height 30.376

Clear Opening Area 1.501713

Egress Does not meet typical United States

egress

but may comply with local code requirements.

Remake:

No

In-Store Pick-up

EΑ

07/12/2022

False

Irue

. 79 Days. 943071

WTS Pella 250 Window PSE, 103848.

Grille: No Grille

Wrapping Information: Factory Applied

Pella Recommended Clearance

Perimeter Length = 147".

End Line 200 Description





